



ocated at 100 How Ming Street in Kwun Tong, the Landmark East is a 110,000 sq m twin tower office development. The towers floor plates vary in size between the towers, providing maximum flexibility for leasing. Tower 1 comprises 36 office levels. The average floor plate size is 1,250 sq m providing a total floor area of 45,000 sq m. Tower 2 comprises 34 office levels. There are two principal floor plate sizes, 2,300 sq m in the low zone and 1,600 sq m in the mid and high zones, providing a total floor area of 68,000 sq m.


Derived from the long narrow site, the rectilinear slab towers are formed into a dynamic composition of slim, interlocking planes, slanted at varying angles to create a sense of movement and play. The cores and floor zones are arranged to maximize harbor views. The broad south elevations combined with the intersecting volumes provide valuable office space and corner units maximizing harbor exposure at the upper levels.

The building facade consists of fully unitized aluminum framed curtain wall system. The floor to ceiling glazing utilizes the latest glazing technology. Clear double glazed units incorporating performance solar coatings allow maximum light transmission whilst reducing thermal transmission through the facade.



Main entrance










Main lobby at Tower 1 ground floor













The car parking and loading has been restricted to the basement and a podium structure at the base of tower 2. This allows the remainder of the site to be opened up to form a landscape plaza at grade, a unique feature for office developments in the area.

The vertical transportation has been carefully analyzed in order to maximize lifting capacity whilst maintaining floor plate efficiencies. Each tower is divided into 3 lift zones and high-speed lifts are provided. Two car park lifts are provided in each tower providing direct access to the main lift lobbies from the car park levels.

Tower 2 view from How Ming Street











Fast Facts		
location		100 How Ming Steet, Kwun Tong
site area		8,913 sq m
total GFA		111,764 sq m
number of storeys	Tower 1	40
	Tower 2	43
	Basements	2
number of office floors	Tower 1	36
	Tower 2	34
ceiling heights	Tower 1	Typical: 2.9 m
		Special: 3.65 m
	Tower 2	Typical: 2.9 m
		Special: 3.3 m
commencement date		October 2005
completion date		September 2008
construction cost		Approx HK\$1.7 billion





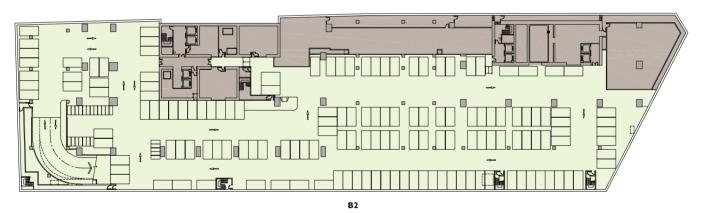


Landscape area

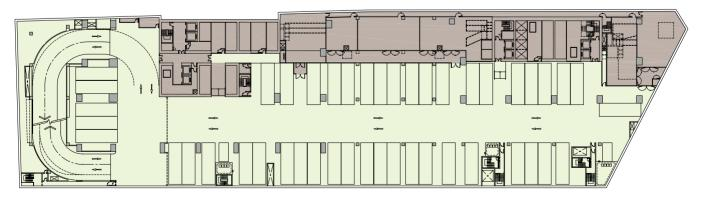




Master layout plan



B1 & B2 floor plans

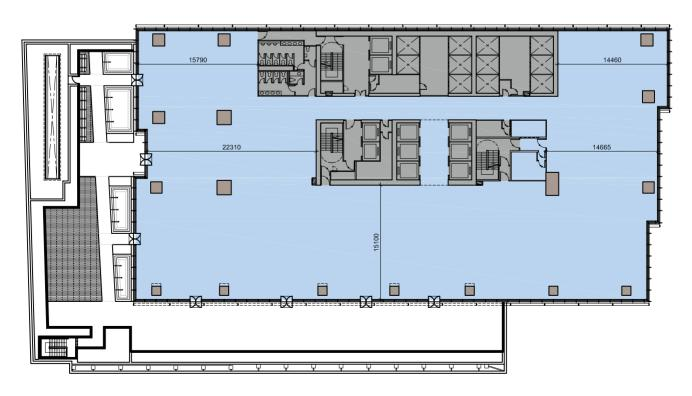






P3

Tower 2 P3 & 6/F floor plans



client/ owner

Winsor Properties Holdings Ltd

project manager USI Properties Ltd

project architect

Arthur C S Kwok Architects & Associates Ltd

design architect

Arquitectonica

geotechnical and structural engineer

Mott Connell Ltd

building services engineer

Thomas Anderson & Partners (HK) Ltd

quantity surveyor

Davis Langdon & Seah Hong Kong Ltd

lighting consultant **Isometrix Lighting**

landscape consultant **EDAW (Ltd)**

foundation contractor

Gammon Construction Ltd

superstructure contractor

Paul Y. General Contractors Ltd

curtain wall sub-contractor

Permasteelisa Hong Kong

lift sub-contractor

Schindler Lifts

planning

Townland Consultants

